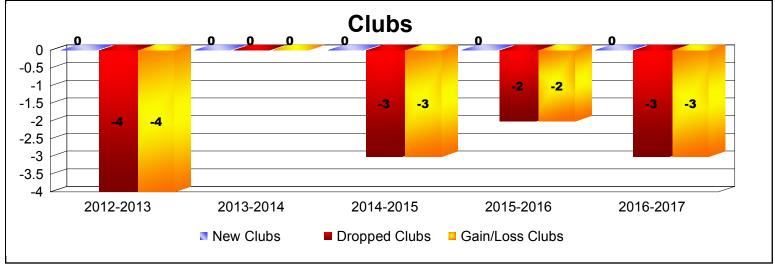
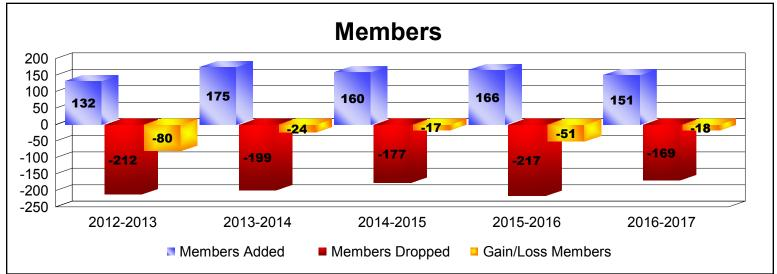
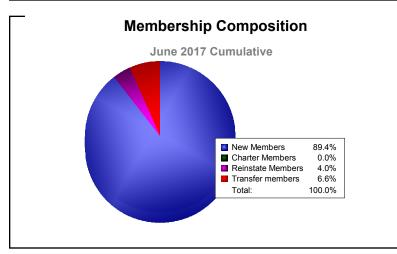
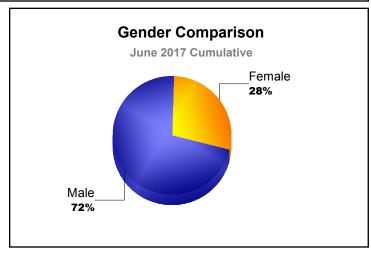
District 26 M2 As of June 2017 Cumulative

Year	New Clubs	Dropped Clubs	Gain/ Loss Clubs	New Members	Charter Members	Reinstate Members	Transfer Members	Total Member Added	Total Members Dropped	Gain/ Loss Members
2012-2013	0	-4	-4	116	0	8	8	132	-212	-80
2013-2014	0	0	0	165	0	4	6	175	-199	-24
2014-2015	0	-3	-3	121	2	8	29	160	-177	-17
2015-2016	0	-2	-2	152	0	3	11	166	-217	-51
2016-2017	0	-3	-3	135	0	6	10	151	-169	-18
Average	0	-2	-2	138	0	6	13	157	-195	-38









MBR0065 Page 1 of 1 7/21/2017 12:51:05PM